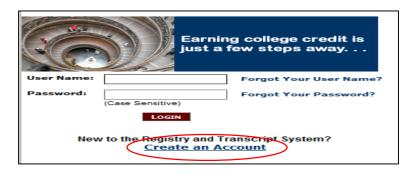
How to receive an American Council on Education (ACE) transcript for your TEEX training

Step 1: Click "Create an Account" and input information



Step 2: Select "Continue Registration"



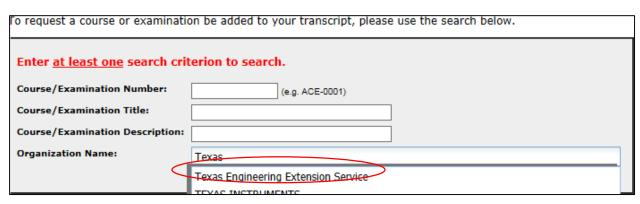
Step 3: Fill out information and create a Username/Password and select "Complete Registration"

Terms of Use
☑ I have read and agree to the Terms of Use of the ACE CREDIT Registry and Transcript System. *
Image Verification
6 2 6 6 6 6 6 6 6 6 6 6 6 6 6 6 6 6 6 6

Step 4: Select "Course Search"



Step 5: Go to the dropdown box titled "Organization Name" and select "Texas Engineering Extension Services"



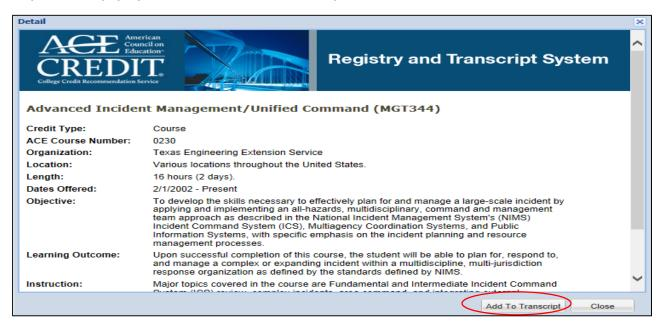
Step 6: Find your course and select it

Organization Name	Title	Course Number	ACE Course Nu	
Texas Engineering Extension Service	Advanced First Aid	UAE308	TEEX-0228	
Texas Engineering Extension Service	Advanced Incident Management/Unified Co	MGT344	TEEX-0230	
Texas Engineering Extension Service	Aircraft Rescue and Firefighting	NFPA 1003	TEEX-0183	
Texas Engineering Extension Service	Ambulance Strike Team/Medical Task Force		TEEX-0188	
Texas Engineering Extension Service	Arson Detection	R200	TEEX-0038	
Texas Engineering Extension Service	Basic Life Support and Hazardous Materials	R246	TEEX-0011	
Texas Engineering Extension Service	Basic Marksmanship	UAE108	TEEX-0249	
Texas Engineering Extension Service	Basic Security Course	UAE801	TEEX-0240	
Texas Engineering Extension Service	Basic Security Functions	UAE101	TEEX-0211	
Texas Engineering Extension Service	Basic Unarmed Self-Defense		TEEX-0212	
Texas Engineering Extension Service	Basic Vehicle Operations	UAE107	TEEX-0215	
Texas Engineering Extension Service	Bioterrorism: Mass Prophylaxis Preparednes		TEEX-0233	
Texas Engineering Extension Service	Chemical, Biological, and Radiological Proce	UAE105	TEEX-0213	
Texas Engineering Extension Service	Command and Control of Wildland/Urban Int	F612	TEEX-0164	
Texas Engineering Extension Service	Community Risk Issues and Prevention Inter	F347	TEEX-0049	
Texas Engineering Extension Service	Confined Space Rescue Technician (RES002)		TEEX-0208	~

Note: If you are unable to locate your course, it may not have been eligible for college credit. Please contact us at (877) 833-9638 to confirm this is the case.

For reference, any course less than 16 hours in duration will not be eligible for recommended college credit.

Step 7: On the pop-up window, click "Add to Transcript"



Step 8: On the next screen, enter your course completion date and click "Submit for Review"

Course Search - Request Transcript Addition			
You are about to request the following course be added to your transcript:			
Organization:	Texas Engineering Extension Service		
Credit Type:	Course		
Title:	Advanced Incident Management/Unified Command		
ACE Number:	TEEX-0230		
Please enter ti	he date you completed the course: (mm/dd/yyyy)		
Note: This course will not be added to your transcript until the organization has approved it. Once the organization has taken action on this request, you will receive an e-mail notification.			
	SUBMIT FOR REVIEW		

Step 9: Follow steps 4-9 for any additional courses you are eligible to receive credit for

Nothing more is required of you until Step 12. Steps 10 and 11 occur within TEEX and ACE systems:

Step 10: ACE contacts TEEX electronically to confirm course completion

Step 11: Once approved by TEEX, ACE will email you confirming your ACE credit approval request result

Next steps require user input:

Step 12: In the email from ACE, follow the link provided in order to get back to the Transcript System

Step 13: Log in with your Username/Password

Step 14: Select "Order Transcripts"



Step 15: Follow the steps the website provides.

If you have an questions or problems, please feel free to contact us at (877) 833-9638.